







## PT ADARO ENERGY TBK



## Disclaimer

These materials have been prepared by PT Adaro Energy (the "Company") and have not been independently verified. No representation or warranty, expressed or implied, is made and no reliance should be placed on the accuracy, fairness or completeness of the information presented or contained in these materials. The Company or any of its affiliates, advisers or representatives accepts no liability whatsoever for any loss howsoever arising from any information presented or contained in these materials. The information presented or contained in these materials is subject to change without notice and its accuracy is not guaranteed.

These materials contain statements that constitute forward-looking statements. These statements include descriptions regarding the intent, belief or current expectations of the Company or its officers with respect to the consolidated results of operations and financial condition of the Company. These statements can be recognized by the use of words such as "expects," "plan," "will," "estimates," "projects," "intends," or words of similar meaning. Such forward-looking statements are not guarantees of future performance and involve risks and uncertainties, and actual results may differ from those in the forward-looking statements as a result of various factors and assumptions. The Company has no obligation and does not undertake to revise forward-looking statements to reflect future events or circumstances.

These materials are for information purposes only and do not constitute or form part of an offer, solicitation or invitation of any offer to buy or subscribe for any securities of the Company, in any jurisdiction, nor should it or any part of it form the basis of, or be relied upon in any connection with, any contract, commitment or investment decision whatsoever. Any decision to purchase or subscribe for any securities of the Company should be made after seeking appropriate professional advice.





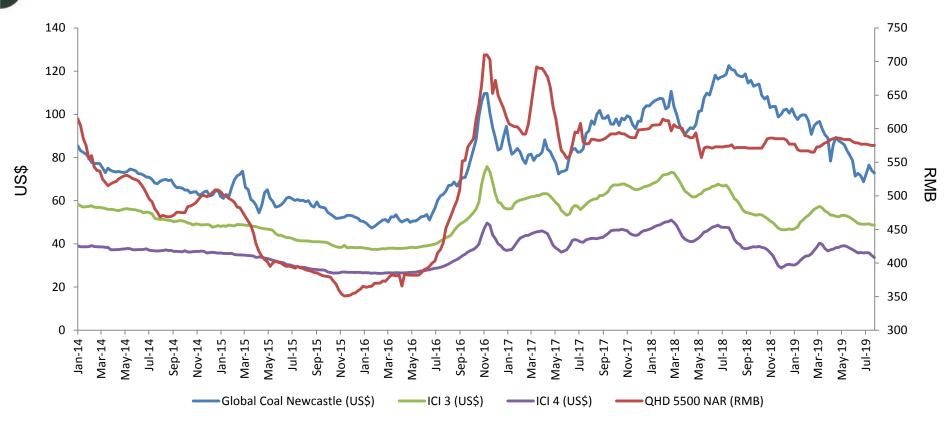
## Key questions:

- What are the recent trends in coal market and coal price?
- What is the progress of Adaro's projects?
- Can you explain your strategy and business pillars?
- What is Adaro's approach to ESG?



# Price performance of different thermal coal types



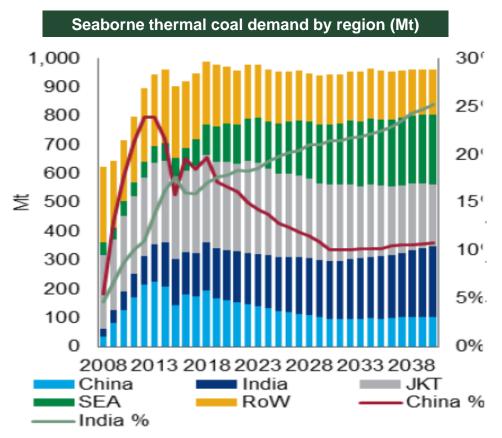


- Prices for low to mid CV Indonesian coal has been supported by stronger demand.
- The GCN benchmark has been moderating in these past months due to lower LNG prices resulting in coal to gas switching, high stockpiles in power plants and moderate demand.



# Positive demand outlook for thermal coal





- As China's dominant role in the seaborne market gradually cedes, Southeast Asia and South Asia will become the key drivers.
- Global seaborne thermal coal demand is estimated to remain in the ~1 Bt mark in the long-term.
- In the short term, increased market uncertainty is expected as a result of policy measures.
- Near-term pressure on coal prices due to low gas prices, government policies and supply improvement in the seaborne market.

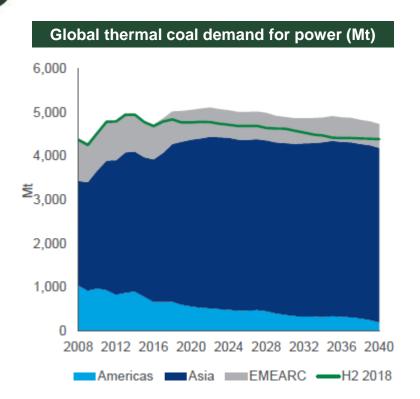
Note: JKT (Japan, Korea, Taiwan); SEA (Southeast Asia); RoW (rest of the world)

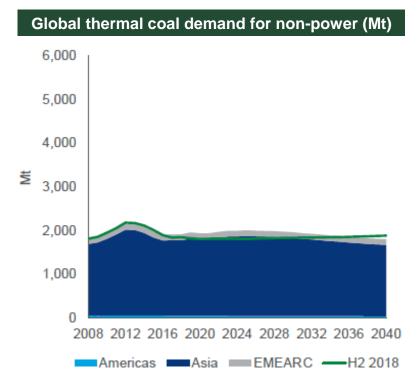
Source: Wood Mackenzie, Global thermal coal long-term outlook H1 2019: the power switch – is it lights out for coal?



# ...from both power and non power







Source: Wood Mackenzie, Global thermal coal long-term outlook H1 2019: the power switch – is it lights out for coal?

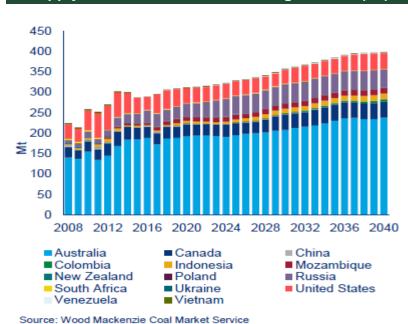
- Electrification in the developing world continues to drive coal demand.
- Approximately 300 GW of new coal plants are under construction in Asia today.
- Non-power demand is dominated by the demand for cement manufacturing and liquid fuel production.



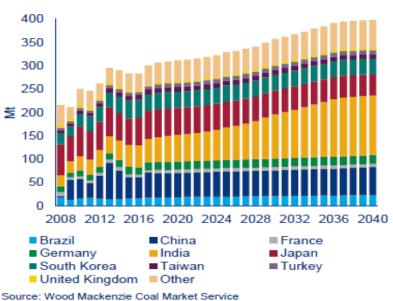
## Resilient outlook for metallurgical coal



#### Supply: Seaborne traded metallurgical coal (Mt)



#### Demand: Global metallurgical coal imports (Mt)

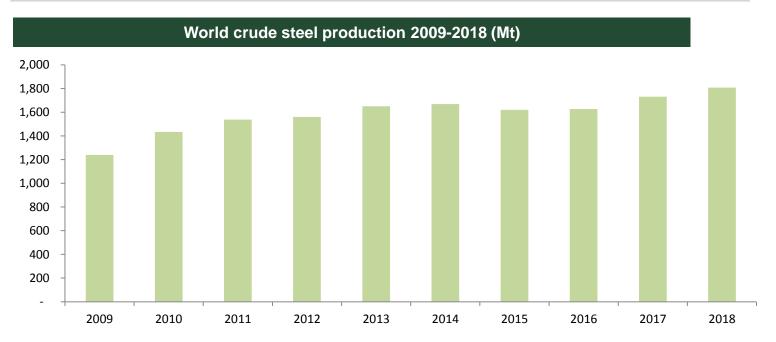


Source: Wood Mackenzie, Global metallurgical coal long-term outlook H1 2019: Walking the tightrope: Can India provide balance as China transitions

- As steel production and consumption continue to grow, so does the demand for metallurgical coal.
- It is expected that global seaborne demand for metallurgical coal will rise from 313 Mt in 2019 to 422 Mt in 2040.
- Australia dominates the supply of metallurgical coal, supplying more than 60% of seaborne requirement, while demand is spearheaded by China and India followed by Japan and South Korea. 6



## ...driven by firm steel demand



Source: World Steel in Figures 2018, World Steel Association

- Steel production is expected to continue its modest growth (10-year CAGR ~4%) due to improvement in global economic growth, developing economies' unceasing focus on building infrastructure and increasing urbanization.
- Metallurgical coal is a major non-substitutable component in steel-making, and it is expected that the demand for met coal will follow the modest growth in steel demand.





# Performance of Adaro Energy

# Solid operational and financial results



OPERATIONAL	1H19	1H18	% Change
Production (Mt)	28.47	24.06	18%
Sales (Mt)	28.77	23.81	21%
OB removal (Mbcm)	127.49	123.01	4%
FINANCIAL (US\$ millions, unless indicated)	1H19	1H18	% Change
Net Revenue	1,775	1,610	10%
Core Earnings	371	269	38%
Operational EBITDA	691	593	17%
Cash	895	1,058	-15%
Net Debt	391	117	234%
Capex	245	161	52%
Free Cash Flow	262	284	-8%
Operational EBITDA Margin	39%	37%	6%
Net Debt to Equity (x)	0.09	0.03	200%
Net Debt to Last 12 months Operational EBITDA (x)	0.26	0.09	185%
Cash from Operations to Capex (x)	2.51	3.57	-30%

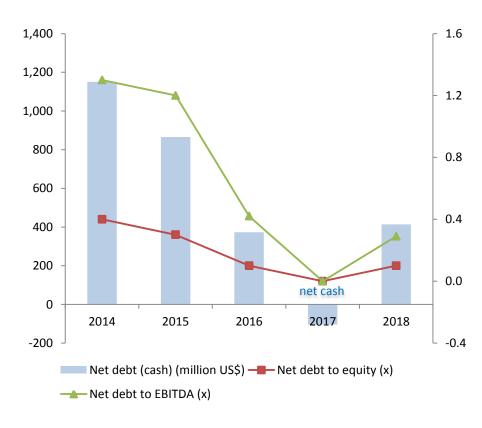


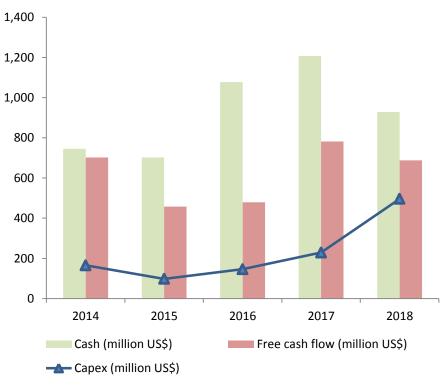
# Solid balance sheet and strong cash generation



#### Reduced debt and improved financial position

## Strong cash balance and free cash flow generation



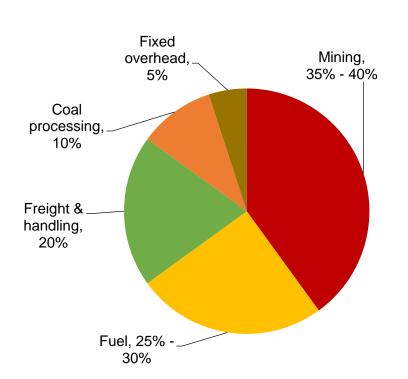




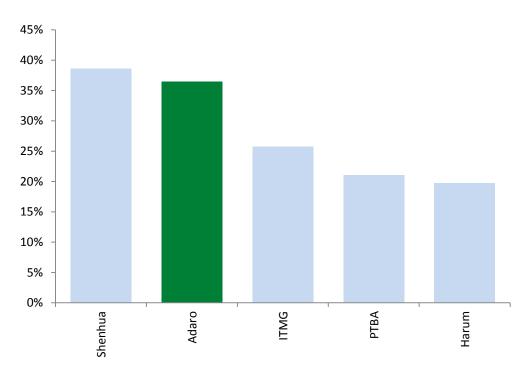
## Cost control – key in delivering adaro strong performance



#### Adaro's estimated coal cash cost breakdown (1H19)



#### **Operational EBITDA margin**



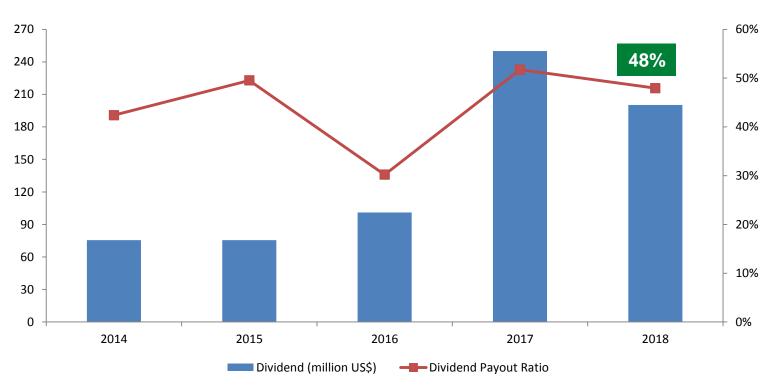
Source: Bloomberg, based on trailing 12M EBITDA

Adaro has one of the highest operational EBITDA margin among thermal coal peers





## Delivering shareholder's return



- We are committed to deliver return to our shareholders through consistent dividend payment.
- Dividend payout ratio since IPO in 2008 averages ~40% and in total we have paid more than US\$1.4 billion in dividend.
- We paid total dividend of US\$200 million for 2018, which translated to a payout ratio of 48%.



# **Snapshot of Adaro Energy**



## Creating maximum sustainable value

### Strategy

#### Action Plan

Organic growth from current reserve base

Production ramp up from non Al mines and mine planning

Al's production to stay flat and production growth from other mines

Focus on improving efficiency of coal supply chain and cost contol

Implementation of GPS tracking, mine-mouth power plant, and control of barge cycle time

Chip sealing of hauling road, dredging of channel etc have been initiatives in past that brought down costs substantially

Product diversification, Increase reserves, and locations

Acquistion of mines at different locations

Acquired coking coal concession in Australia

Continue to deepen integration and improve contribution from non-coal mining businesses

Improve mining contracting and logistics. Investment in power, water treatment facilities and land management

Significant contribution from noncoal mining businesses to EBITDA. 2,200 MW power plant in progress.





## Resilient integrated business model

#### PT Adaro Energy Tbk (AE)<sup>1</sup>

1) Simplified Corporate Structure

#### **Adaro Mining**

#### **Adaro Services**

#### **Adaro Logistics**

**Maritim Barito** 

**Terminal (IBT)** 

storage

Coal terminal & fuel

#### **Adaro Power**

88.5% Adaro Indonesia (AI) South Kalimantan **Balangan Coal** 75% South Kalimantan Mustika Indah Permai 75% (MIP) South Sumatra 61% **Bukit Enim Energi (BEE)** South Sumatra Adaro MetCoal (AMC), 100% Central & East Kalimantan 10.2% **Bhakti Energi** Persada (BEP) East Kalimantan Kestrel Coal Resources<sup>2</sup> 48% Queensland, Australia

Saptaindra Sejati 100% (SIS) Coal mining and haulir contractor Jasapower Indonesia 100% (JPI) Operator of overburde crusher and conveyor Adaro Eksplorasi 100% Indonesia (AEI) Mining exploration **Adaro Mining Technologies (AMT)** 100% Coal research & development

Perkasa (MBP)
Barging & shiploading

Sarana Daya
Mandiri (SDM)
Dredging & maintenance
in Barito River mouth

Indonesia Multi
Purpose Terminal
(IMPT)
Port management &
terminal operator

Indonesia Bulk

100%

mir pla

Bh
(BI
Pa
0% poor
pro
Jav

Ta
0% Inc
Pa
poor
S.

100%

Makmur Sejahtera 100% Wisesa (MSW) Operator of 2x30MW mine-mouth power plant in S. Kalimantan **Bhimasena Power** (BPI) 34% Partner in 2x1000MW power generation project in Central Java **Tanjung Power** Indonesia (TPI) 65% Partner in 2x100MW power plant project in S. Kalimantan









# Eight business pillars – diversifying beyond coal



















- Adaro Energy is well aware of the cyclical nature of the coal industry and its impact to our business. Therefore we are diversifying our business model beyond coal mining and currently operates under eight business pillars.
- Adaro Energy has subsidiaries within each pillar that performs as independent profit centers and strive to keep expanding third-party business besides serving the Adaro Group.





## Adaro Mining

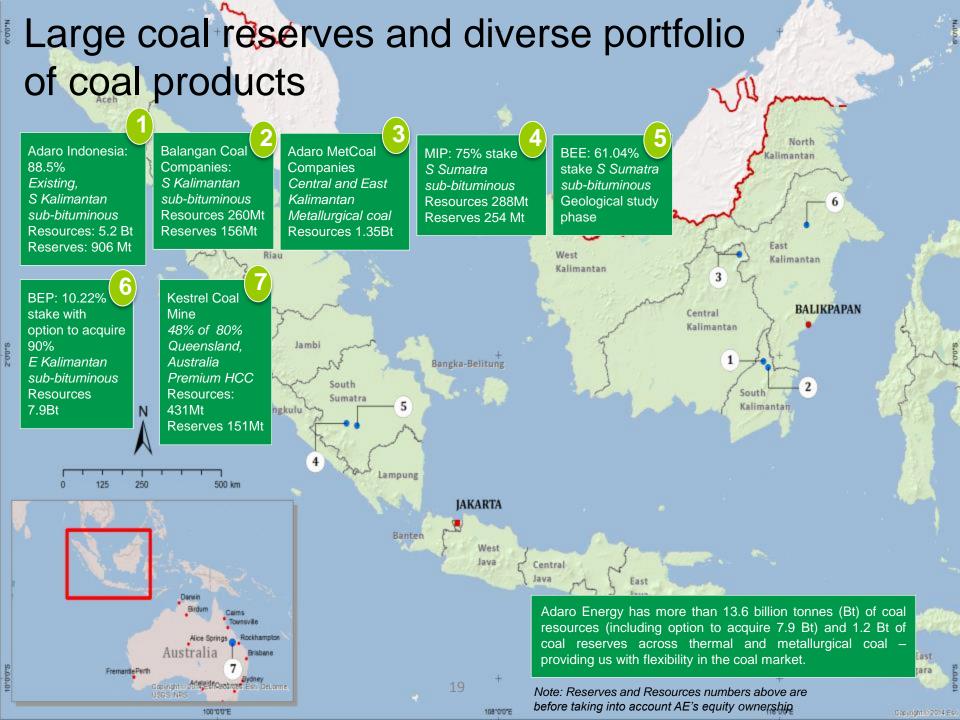




	Units	1H19	1H18	1H19 vs. 1H18
Coal Production	Mt	28.47	24.06	18%
Sales Volume	Mt	28.77	23.80	21%
Overburden Removal	Mbcm	127.49	123.01	4%
Strip Ratio	х	4.48	5.11	-12%

- We posted an 18% y-o-y increase in coal production to 28.47 Mt as a result of strong operational performance coupled with robust customer demand.
- Sales of our coal increased by 21% to 28.77 Mt, dominated by E4700 and E4900 product.
- We booked a lower strip ratio y-o-y in 1H19 of 4.48x as coal production growth outpaced overburden removal growth, and in-line with our plan to lower strip ratio in 2019.

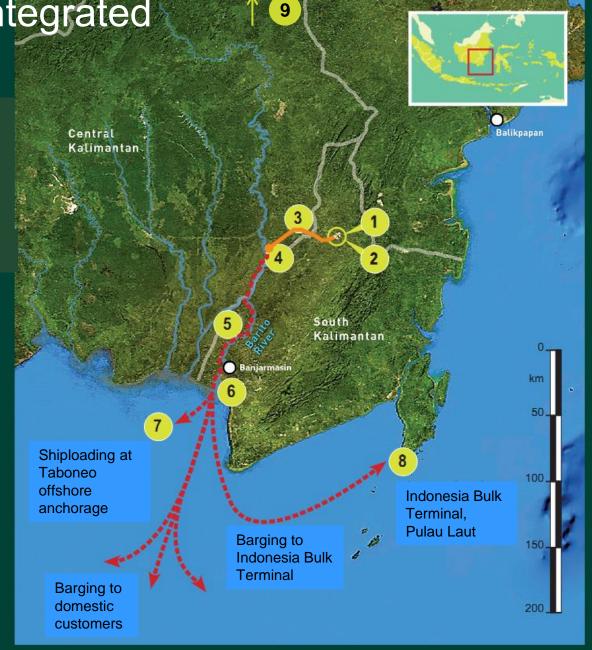




Adaro Energy's integrated coal supply chain

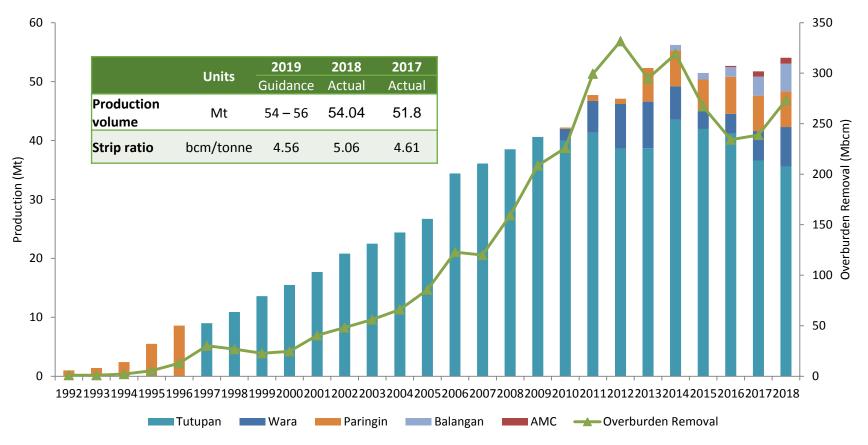
Adaro Energy's main thermal coal mines are located in South Kalimantan, and account for the majority of Adaro Group's coal production. Adaro Indonesia and other key subsidiaries form the main part of the coal supply chain with help from third-party contractors.

- Coal Concessions of Al and Balangan Coal Companies
- Contract mine operations by PT Saptaindra Sejati (SIS)
- Coal hauling road owned and operated by Adaro Indonesia
- Coal crushing and barge loading at Kelanis river bulk terminal by Adaro Indonesia.
- 5 Coal barging to the sea along Barito River by PT Maritim Barito Perkasa (MBP)
- River channel operation and maintenance by PT Sarana Daya Mandiri (SDM)
- Shiploading and sea barging by PT Maritim Barito Perkasa (MBP)
- 8 Coal terminal and fuel supply services by PT Indonesia Bulk Terminal (IBT)



# Over two decades of solid production performance



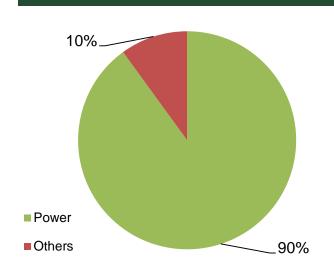


- Produce low to medium heat value coal with low pollutant content, ideal for power generation.
- Control over supply chain ensures timely delivery to customers.
- Continued focus on productivity, safety and sustainability will support value creation for shareholder.

# Strong customer base with focus on Emerging Asia

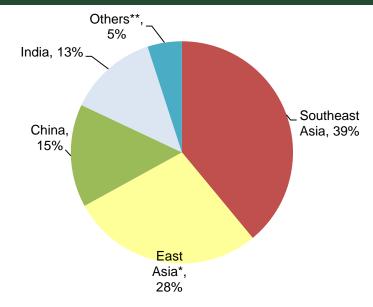


#### **Customer type by volume (1H19)**



<sup>\*</sup> Others include cement, pulp & paper, and industrial

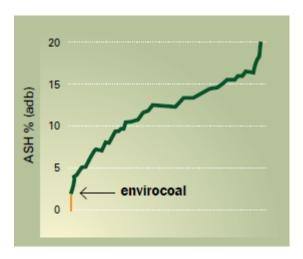
#### **Geographical breakdown of customers (1H19)**



- \* Excluding China
- \*\* Others EU countries, New Zealand and Pakistan
- Most customers are sovereign backed power companies, with over 50% have had a relationship for more than a decade
- Long-term volume contract with customers provide stability and volume visibility.
- Many of our contracts are reset annually, with a combination of negotiated, fixed and indexlinked pricing.
- Strong relationship with many blue-chip investment-grade clients mitigates risk.

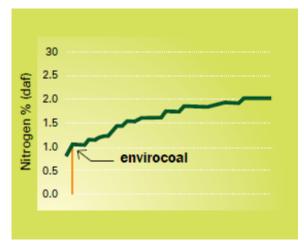


## Envirocoal – a positive energy



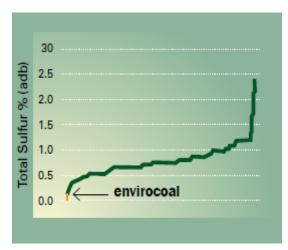
Ash content: 2%-3% (adb)

- Lowest ash content among coals produced for global export trade, providing consumers with significant cost savings.
- Blending Envirocoal with higher ash coal reduces the on-costs associated with ash disposal.
- Reduces deposition rates in boilers improving thermal efficiency and reducing maintenance costs.



Nitrogen content: 0.9% - 1.0% (daf)

- Envirocoal is amongst the 10 lowest coals by nitrogen content.
- Enables consumers to reduce the costs associated with removing nitrous oxides from the flue gases.
- Results in more net power for sale and lower electricity production cost.



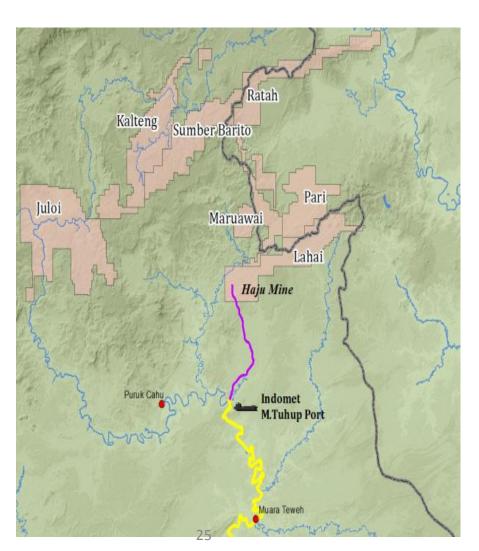
Sulfur content: 0.1% - 0.25% (adb)

- Envirocoal's ultra low sulfur content enables consumers to meet regulated standards and delay capital expenditure, reducing the cost of plant operation.
- Flue gas desulfurization units can cost up to 20% of the total capital expenditure of a new power station.



# Coking coal: Adaro MetCoal Companies (AMC)



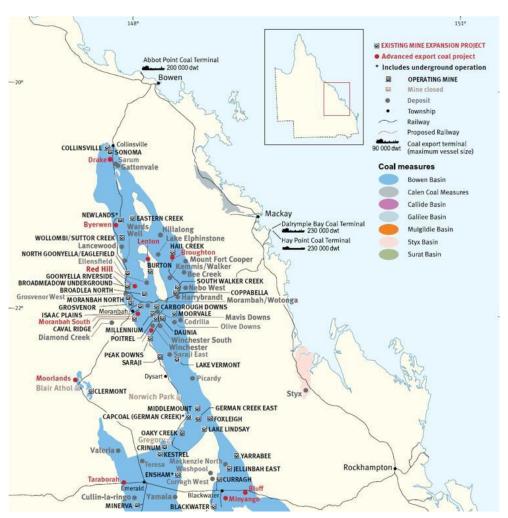


- Adaro Energy completed the acquisition of AMC from BHP Billiton for 7 CCOWs in Central and East Kalimantan in 2016.
- The transaction value was \$120 million for 75% of the properties.
   Adaro now owns 100% of the asset.
- In 2018, AMC produced 1.01 Mt of coal, 12% higher y-o-y and in line with guidance.
- In 1H19 AMC produced 0.60 Mt and sold 0.68 Mt









- EMR Capital and Adaro Energy completed the acquisition of Rio Tinto's 80% interest in the Kestrel Coal Mine (Kestrel) on August 1st, 2018.
- Kestrel produces high volatile, high fluidity coking coal and recorded saleable coal production of 4.76 Mt in 2018.
- Since the acquisition, Kestrel has embarked on efficiency improvement programs throughout the business, resulting in a 40% higher coal production target y-o-y in 2019.
- Kestrel produced 3.45 Mt and sold 3.25 Mt of hard coking coal in 1H19.
- Product is sold mainly to Asian markets: India, Japan, South Korea, Malaysia and Taiwan.





# Adaro Services and Adaro Logistics

## Ensuring operational excellence adaro

Strengthens Adaro's Earnings Profile as Contribution to Parent Co Increases

- Key part of our vertical integration.
- Ensures operational excellence, productivity improvement and timely reliable delivery to customers.
- Non coal mining business accounted for 35% of Adaro Energy EBITDA in 1H19. This contribution is expected to grow going forward.
- Stable earnings profile buffers against the volatility in coal price.
- Actively pursue third-party revenue growth from these businesses.



		Units	1H19	1H18	1H19 vs. 1H18
SIS	Overburden Removal	Mbcm	107.86	93.73	15%
	Coal Production	Mt	23.57	20.05	18%
MBP	Coal barging	Mt	25.58	21.37	20%_



## Adaro Power

# Building the foundation of Adaro's future



	Bhimasena Power Indonesia	Tanjung Power Indonesia
Capacity	2x1000 MW	2x100 MW
Stake Acquired	34%	65%
Partner(s)	J-Power (34%), Itochu (32%)	Korea EWP (35%)
Location	Central Java	South Kalimantan
Development Progress	<ul> <li>Signed 25 years PPA with PLN</li> <li>Total Capex: US\$4.2 billion</li> <li>Concluded financing close on June 6<sup>th</sup>, 2016.</li> <li>Expected COD: 2020</li> <li>Expected coal requirement: 7 Mtpa</li> </ul>	<ul> <li>Signed PPA with PLN</li> <li>Total Capex: \$545 million</li> <li>Concluded financing close in Jan 2017</li> <li>Expected COD: 2019</li> <li>Expected coal requirement: 1 Mtpa</li> </ul>
Financing	Non-recourse project debt financing.  Combination of ECA and commercial loan	Non-recourse project debt financing. Combination of ECA and commercial loan
Debt vs. Equity	80:20	75:25
Construction Progress (1H19)	79%	More than 99%.

- Commercially and financially attractive with solid IRR and low-cost long-term project financing.
- Creates captive demand for Adaro's coal and helps meet our domestic market obligation.
- Provides a stable revenue stream and helps to lessen volatility in Adaro's business model.





## Our Green Initiatives



# Balance of People, Planet & Profit adaro





- We strive to balance our responsibilities among the generation of profit, the utilization of planet and employment of people.
- Our corporate social responsibility programs focus five main areas: education. economic on development, health. environmental enhancement, and socio-cultural enrichment.
- Our environmental programs cover four main areas: land, air, water, and biodiversity.
- We are actively participating in renewable power plant projects and use latest Ultra-Super Critical technology at our coal-fired power plant.





## Delivering beyond compliance





#### **Biodiesel plant initiatives**

Adaro is a pioneer and the only mining company to own a biodiesel plant.

Launched in May 2011, this facility processes jatropha, palm and waste oil from our kitchen at the site as raw material in producing biodiesel.

#### Water treatment facilities

Adaro is a pioneer in processing waste water from mining activities into clean potable water.

We then distribute the clean water to surrounding communities as well as using it for internal consumption.

## Did you know?



The benefits of Ultra-Super Critical technology



#### **Higher efficiency**

USC steam conditions provide more than 10% higher thermal efficiency compared to subcritical technology.

Higher thermal efficiency means lower coal consumption used to generate per unit of electricity, which in turn, lowers emissions.



#### Lower pollution and emission

USC utilizes low NOx burner in fuel combustion process, fabric filter and FGD (Flue-Gas Desulphurization) in flue gas treatment process.

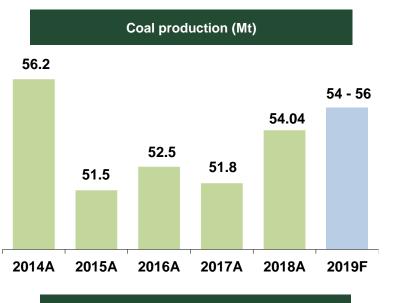
Low NOx burner will minimize NOx, Fabric Filter will collect the particulate (fly ash) and FGD captures SO<sup>2</sup>. The result is lower emission at almost 50% of World Bank requirement.

Adaro's 2x1,000 MW CFPP in Central Java will be a showcase of the latest high efficiency and more environmentally friendly power generation technology in Indonesia.

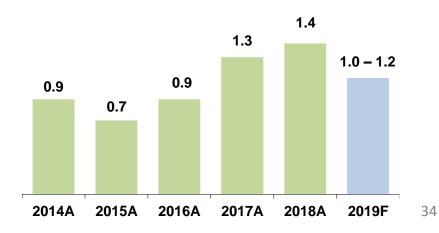




## Adaro Energy 2019 guidance



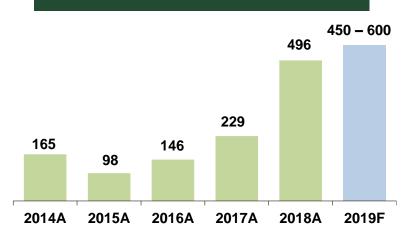
#### **Operational EBITDA (US\$ billions)**



#### Consolidated planned strip ratio (bcm/t)



#### Capital expenditure (US\$ million)





## Conclusions and takeaways

- Cautiously optimistic in the near term.
- Business model is resilient to withstand cyclicality.
  - Non-coal contribution buffers against volatility in the coal market.
- Long term fundamentals for coal remains promising.
  - Indonesia, Southeast Asia and South Asia will be the main demand drivers.
- Adaro offers a complete portfolio of coal products from low CV thermal coal to premium hard coking coal, providing us with flexibility in the coal market.
- We maintain a strong balance sheet, generate solid cash flow and execute strategic investment opportunities.
- We are committed to deliver return to shareholders through regular payment of cash dividend.



## Conclusions and takeaways

- Our eight business pillars is geared up to take more opportunities.
  - Multiple opportunities across the value chain.
  - Each engine of growth is expected to grow along with the growth of coal fired power generations in Indonesia and Southeast Asia.







Visit our website at:

## www.adaro.com

Our annual report is available for download here:











Thank you

